

LATEST STATISTICS FOR THE NATIONAL SPORT AND PHYSICAL ACTIVITY LABOUR MARKET

YEAR 2021



GERMANY AND ITS LABOUR MARKET IN 2020



THE SPORT AND PHYSICAL ACTIVITY SECTOR AND ITS NATIONAL LABOUR MARKET



Source: Eurostat (2019 and 2020)

National total population and rate of unemployment

TOTAL POPULATION 83 160 871

TOTAL ACTIVE POPULATION*
42 223 800

Total unemployment rate

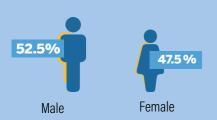


Youth unemployment rate



^{*}The active population, includes both employed (employees and self-employed) and unemployed people, but not the economically inactive, such as school children, students and pensione

Total employment - By gender



Total employment - By age band

10.0 % 15 - 24 25-49 36.0% 36.0%

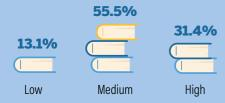
Total employment - By professional status



Total employment - By type of contract



Total employment - By level of education*



* The statistics on level of education collated from Eurostat refer to ISCED levels (Levels 0-2 for low education, Levels 3-4 for Medium education, and Levels 5-8 for High education)

	ISCED 2011 (data from 2014 onwards)
Low education	Levels 0-2
Medium education	Levels 3-4
High education	Levels 5-8

This part of the fact sheets which gathers 3 distinctive sections presents the main findings from the analysis of the official statistics collated at the national level through National Statistics Offices (NSO) and Eurostat. For the purpose of the factsheet, data are provided only for the period from 2011 to 2020 to underline tendencies and realities.

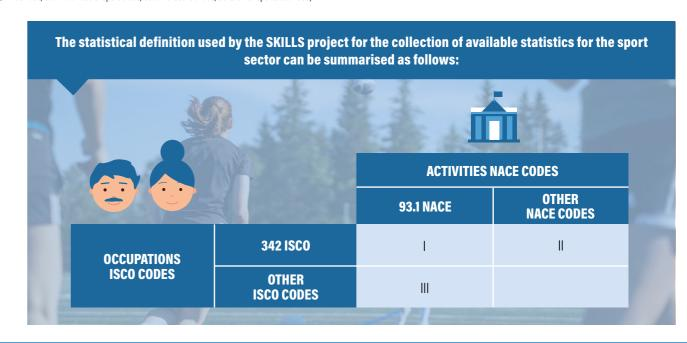
The year 2020 saw a sudden, unexpected and severe pandemic starting in March and the whole society all over the world has been directly impacted by Covid-19 including the sport sector. It was then decided to also make a specific focus on the variation of the sport labour market from 2019 to 2020 (when possible with the available data).

More detailed and extensive data and information about the national and European sport labour market can be found on www.projects.eose.org/skills/

Scope: the widest sport and physical activity sector defined by the Council of Europe (2001) as "all forms of physical activity which, through casual or organised participation, aim at expressing or improving physical fitness and mental well-being, forming social relationships or obtaining results in competition at all levels." In this fact sheet we are using the word "sport" having the meaning of the broad sector of "sport and physical activity".

To summarise our statistical definition for the sport labour market, the ambition of the work carried out was to liaise with Eurostat and National Statistics Offices (NSO) to collate all official statistics available on the number of:

- Persons having a sport and fitness occupation (ISCO 342*) in an organisation whose main business is the provision of sport (NACE 93.1*), e.g.
 professional athletes, coaches (Box I on the summary chart below)
- Persons having a non-sport and fitness occupation (Other ISCO codes) in an organisation whose main business is the provision of sport (NACE 93.1), e.g. managers (Box III on the summary chart below)
- Persons having a sport and fitness occupation (ISCO 342) in an organisation whose main business is not the provision of sport (Other NACE codes), e.g. a fitness instructor working in a hotel (Box II on the summary chart below)
- * ISCO "The international standard classification of occupations". ISCO divides jobs into 10 major groups of occupations and sport specific occupations are listed under ISCO3 Technicians and associate professionals and more precisely under the sub-group ISCO 342 Sport and Fitness Workers (3421 Athletes and Sports Players; 3422 Sports Coaches, Instructors and Officials; 3423 Fitness and Recreation Instructors and Programme Leaders).
- ** NACE "Statistical classification of economic activities in the European Community". NACE is a basically four-digit classification providing the framework for collecting and presenting a large range of reliable and comparable statistical data according to economic activity. The codes under NACE 93.1 (Sport activities) define the organisations whose main business is the provision of sport (93.11 Operation of sports facilities: 93.12 Activities of sport clubs: 93.13 Fitness facilities: 93.19 Other sports activities).



^{**} The unemployment rate is the number of people aged 15 to 64 years old unemployed as a percentage of the active population.

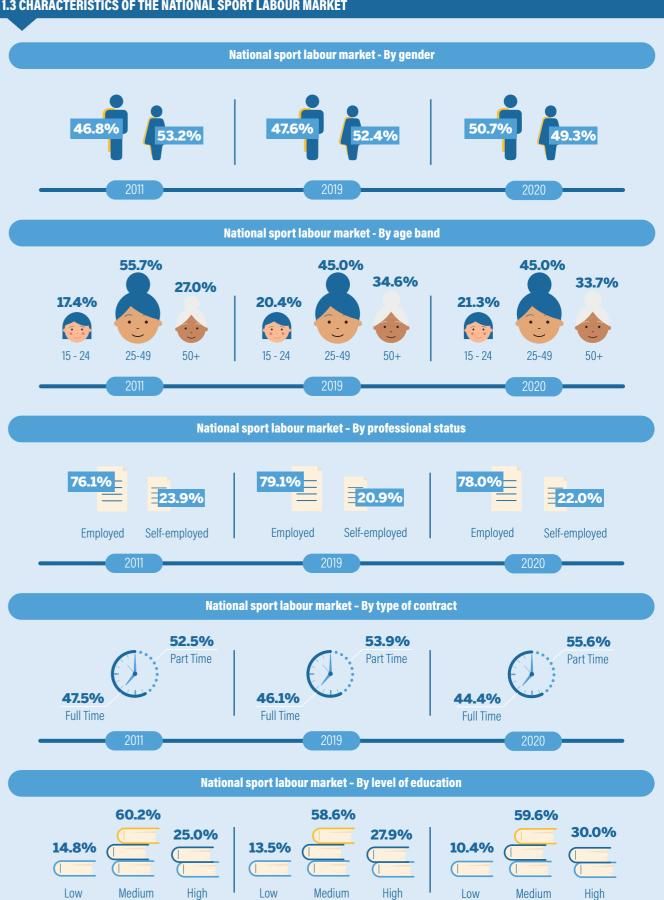
^{***} People aged between 15 and 24 years old

SECTION 1 - SIZE AND CHARACTERISTICS OF THE NATIONAL SPORT LABOUR MARKET

Source: Eurostat and National Statistics Offices (2011 -2020)

1.1 SIZE OF THE NATIONAL SPORT LABOUR MARKET National sport labour market (= Total sport employment) 2011 2019 2020 173 321 +51.3% 262 303 -10.9% 233 797 • Top 4 countries (representing 59.6% of the European sport labour market in 2020) 13.5% 10.6% The national sport labour market as a share of total national employment 2011 2019 2020 +0.18pp* *qq60.0 0.46% 0.64% 0.58% (increase of +40.2%) • Top 3 countries in 2020 1.60% 1.30% *percentage point 1.2 MAIN FINDINGS ON THE POTENTIAL IMPACT OF COVID-19 ON THE NATIONAL SPORT LABOUR MARKET (variation from 2019 to 2020) **YEAR 2019** TO **YEAR 2020** National sport labour market (variation from 2019 of 2020) National sport labour market female National sport labour market part time National sport labour market youth **National sport labour market - Workers** National sport labour market self-employed workers with no or low qualification

1.3 CHARACTERISTICS OF THE NATIONAL SPORT LABOUR MARKET



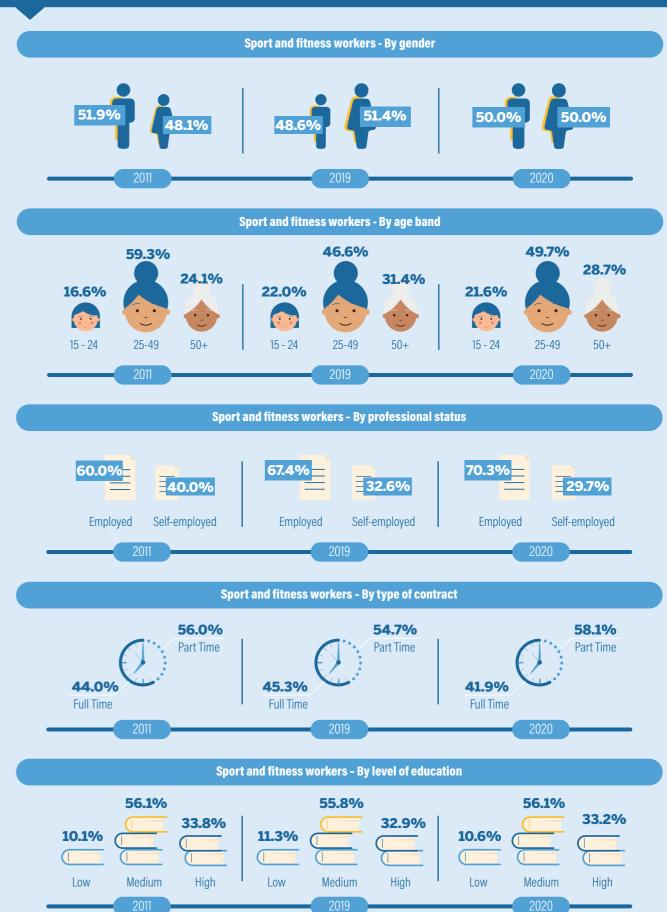
Source: Eurostat and National Statistics Offices (2011 -2020)

2.1 TOTAL NUMBER OF PEOPLE HAVING A SPORT AND FITNESS OCCUPATION - ISCO 342

Total number of sport and fitness workers (ISCO 342) 2011 2019 2020 79 795 +2.3% 148 877 145 459 Within a sport organisation 51.7% 56.9% (NACE 93.1) Within an organisation whose main business is not 43.1% 48.3% the provision of sport (other NACE codes) Proportion per sport occupation in 2020 Athletes and Sports Players - ISCO 3421 8.6% Sports Coaches, Instructors and Officials - ISCO 3422 35.0% Fitness and Recreation Instructors and Programme Leaders - ISCO 3423 56.4% • Top 3 of the other NACE codes where sport and fitness workers are engaged in 2019 **NACE 85.5** Other education including sports and recreation education 22.5% NACE 86.9 Other human health activities 4.3% 3.7% **NACE 94.9** Activities of other membership organisations

NACE 94.9 Activities of other membership organisations 3.7% 2.2 MAIN FINDINGS ON THE POTENTIAL IMPACT OF COVID-19 ON SPORT AND FITNESS WORKERS (variation from 2019 to 2020) YEAR 2019 Total number of sport and fitness workers (variation from 2019 of 2020) Youth sport and fitness workers (under 25) Female sport and fitness workers (itness workers with no or low qualification Sport and fitness workers with and fitness workers Sport and fitness workers with no or low qualification Self employed sport and fitness workers Self employed sport and fitness workers

2.3 CHARACTERISTICS OF PEOPLE HAVING A SPORT AND FITNESS OCCUPATION - ISCO 342



NACE 93.1 (Sport activities) includes all organisations whose main business is the provision of sport (93.11 Operation of sports facilities; 93.12 Activities of sport clubs; 93.13 Fitness facilities; 93.19 Other sports activities).

Source: Eurostat and National Statistics Offices (2011 -2020)

(other ISCO codes)

(ISCO 342)

3.1 TOTAL NUMBER OF PEOPLE WORKING IN A SPORT ORGANISATION - NACE 93.1

Total number of people working in a sport organisation (NACE 93.1) 2019 2011 2020 +31.5% 182 709 138 938 161 962 47.6% 52.4% 32.7% 67.3% 36.0% 64.0% Non Sport-specific Sport-specific Non Sport-specific Sport-specific Non Sport-specific Sport-specific occupations occupations occupations occupations occupations occupations

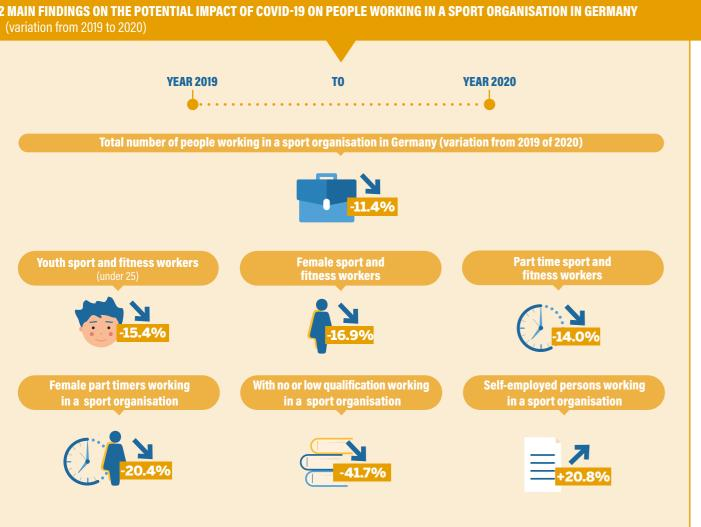
(other ISCO codes)

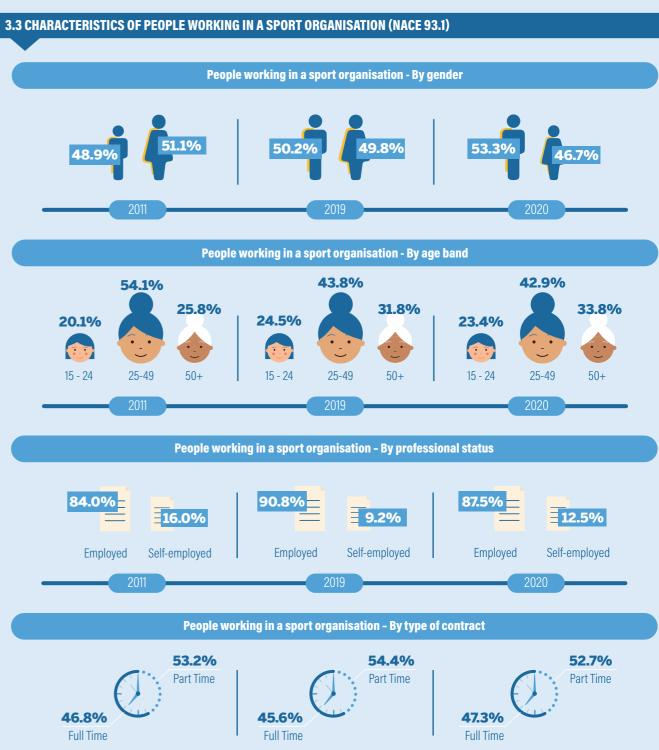
(ISCO 342)

(other ISCO codes)

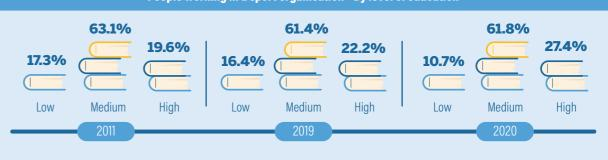
3.2 MAIN FINDINGS ON THE POTENTIAL IMPACT OF COVID-19 ON PEOPLE WORKING IN A SPORT ORGANISATION IN GERMANY

(ISCO 342)











THE OVERALL INITIATIVE

The overall goal of EOSE and its networks of members and partners all over Europe is to collate, analyse and publish new knowledge and data about the the European and National sport labour market on an annual basis.

To make an impact on the sector and allow it to unlock its recognised and growing potential to improve peoples' lives and have an impact on health, employment and the economy in Germany, it is necessary to have a precise idea of the size and characteristics of the current labour market, as well as information about its evolutions and tendencies. And this is even more important now with the worldwide unexpected and sudden pandemic which has impacted the sector.

The ambition of this factsheet, developed through a transnational initiative entitled SKILLS and funded under Erasmus+ Sport programme, is to publish latest official statistics about the size and evolution of the sport labour market but also to breakdown these statistics by gender, age, level of education, type of employment (employed or self-employed) and type of working contract (full-time or part time) to get a better understanding of the realities and tendencies.

It is important to underline that the content of this annual factsheet is the best information available and should not necessary be seen as the exact reality of the sector. The ambition of such ongoing work is to publish a maximum of available official statistics at the European and national level to underline main findings and tendencies and to help create policy discussions, concrete impact and potential collaborations through the sector.

Various sources such as Eurostat and National Statistics Offices (NSO) have been used to develop this fact sheet which means methodologies of collection might differ slightly in some cases and statistics should be considered carefully.

The fact sheet is a summary paper so it doesn't gather all available data collected by EOSE about the European sport labour market.

We invite you to visit www.projects.eose.org/skills/ to read latest research publications and get more detailed information about the sport labour market at both the European and national level.

COORDINATOR





CONTACT DETAILS:

EOSE 1, Grande rue des Feuillants 69001 Lyon France

Email: eosesec@eose.org / Tel: 0033 (0) 437 431 939

